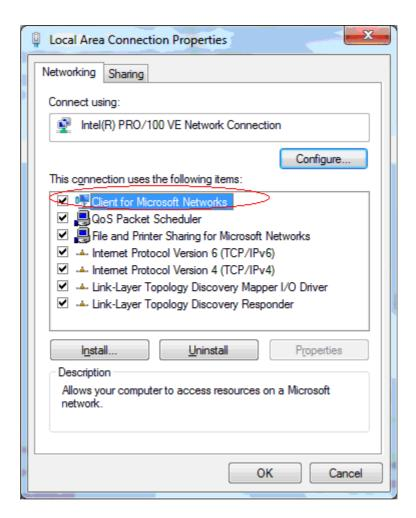


## Notes For Running AeroDrive Super One Click Manager on Microsoft Windows 7/Vista V1.0 (2010-Dec-1)



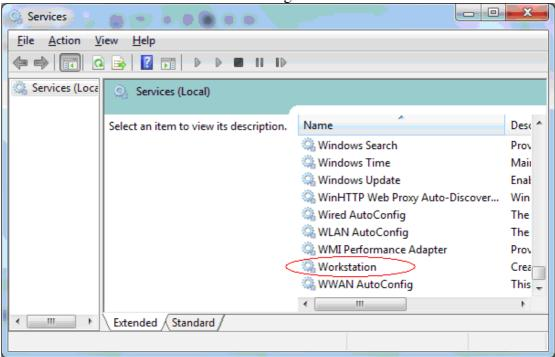
- 1. Please use the latest version v.68 or above.
- 2. Please **reboot** after installation.
- 3. Try disabling windows firewall / Anti-virus protection and try again.
- 4. Making sure
  - a. Windows for Microsoft Network is properly bound to the Network card



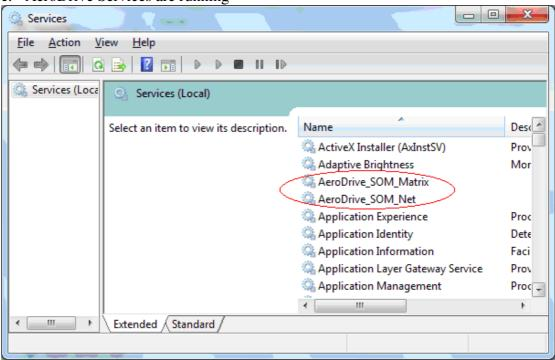


Aero Creative Co Ltd Tel: 2748 6611

b. Microsoft Workstation Service is running



c. AeroDrive Services are running



5. For further support, please direct your question to <a href="mailto:support@aerodrive.com">support@aerodrive.com</a> or call us at Tel: 2748 6611.